Government of India Ministry of Urban Development

Draft Guidelines for Swachh Bharat Mission(SBM)

October 2014



1. Introduction

The Swachh Bharat Mission(SBM), a joint Mission of the Ministry of Urban Development and the Ministry of Drinking Water and Sanitation, emanates from the vision of the Government articulated in the President's address to the Joint Session of the Parliament on 9th June 2014:

"We must not tolerate the indignity of homes without toilets and public spaces littered with garbage. For ensuring hygiene, waste management and sanitation across the nation a "Swachh Bharat Mission" will be launched. This will be our tribute to Mahatma Gandhi on his 150th birth anniversary to be celebrated in the year 2019."

The Sub-Mission - Swachh Bharat Mission (SBM) for urban areas to be implemented by the Ministry of Urban Development (MoUD) aims to achieve the objective of providing **sanitation** and household toilet facilities for all 4041 statutory towns in the country. These towns are home to 31% of the Country's population or about 377 million people. The numbers are expected to go up to 600 million by 2031. Hence, this programme has been taken up on a Mission mode.

2. Swachh Bharat Mission

2.1 Goal

The overall goal of the National Urban Sanitation Policy is to transform Urban India into community-driven, totally sanitized, healthy and liveable cities and towns. The "Swachh Bharat Mission" strives to achieve this goal.

2.2 Objectives

The objectives of the Mission are:

- (a) Eliminate open defecation.
- (b) Conversion of insanitary toilets to pour flush toilets
- (c) Eradication of manual scavenging.
- (d) 100%collection and scientific processing/disposal/reuse/recycle of Municipal Solid Waste.
- (e) To bring about a behavioural change in people regarding healthy sanitation practices.
- (f) Generate awareness among the citizens about sanitation and its linkages with public health.
- (g) Strengthening of urban local bodies to design, execute and operate systems.
- (h) To create enabling environment for private sector participation in Capital expenditure and Operation and Maintenance expenditure (O&M).

2.3 Duration

The Mission will be implemented over a period of 5 year commencing 2nd October, 2014.

2.4 Coverage

The Mission will extend assistance to all 4041 statutory towns/cities as per 2011 census. The civilian areas under Cantonment Boards in these towns and towns which subsequently acquire statutory status shall also be eligible for assistance under this Mission.

3. Components of SBM

3.1 The Mission has the following components

- i. Provision of household toilets.
- ii. Community toilets
- iii. Public toilets.
- iv. Solid Waste Management.
- v. IEC and Public Awareness
- vi. Capacity Building and A&OE

3.2 Mission Outlay

The estimated cost of implementation of the Swachh Bharat Mission is Rs. 62,009 crore. The Government of India share amounts to Rs. 14,623 crore. In addition 25% amounting to Rs 4874 crore shall be contributed by the States as the State/ULB share.

3.3 Funding Pattern

3.3.1 The funding of the projects/incentives shall be shared 75:25 between the Central Government and the States/ULBs The funding pattern will be as under:

S. No	Component	Central Government (75% of the incentive/VGF /Grant	State Government (25% of the incentive/VGF/ Grant
1	Incentives for construction of new individual Household Toilets*	Rs.4,000 per Household	1333 per household
2	Community Toilets	40% VGF	
3	Public Toilets	100% Private Funding.	
4	Solid Waste Management	20% VGF	
5	IEC &Public Awareness	15%	
6	A & O.E and Capacity Building	5%	

VGF: Viability Gap Funding ;IEC: Information Education and Communication, Administration &Office Expenses

- **3.3.2** The funding pattern between the Central Government and the State Government/ULB is 75%:25%. Total cost estimate for the Mission is Rs 62,009 crore. The Central Government's contribution amounts to Rs 14,623 crore and State Government Rs 4874 crore.
- **3.3.3** The gap in financing in components for household toilets, community toilets, public toilets and solid waste management projects to the tune of Rs 42,512 crore could be met by the beneficiary contribution, private funding, funds with private companies under Corporate Social Responsibility(CSR) and the Swachh Bharat Kosh of the Ministry of Finance.



^{*}includes conversion of Insanitary toilets and Pit latrines(those requiring conversion) to sanitary toilets.

- 3.3.4 Levy of user charges, finding innovative streams of resource generation including of leveraging of land by ULBs could be used for augmentation of resources/implementation of projects.
- 3.3.5 The Viability Gap Funding in the projects on Public-Private Partnership mode shall be in conformity with the guidelines of the Department of Economic Affairs, Government of India.
- 3.3.6 The VGF on Community Toilets and SWM taken up under the Mission shall be limited to 40% and 20% respectively. Central Government's contribution shall be supplemented by a minimum 25% additionality by the State Governments. This will be in the form of additional VGF(if required) or sharing the VGF(75:25) as the case may be.
- 3.3.7 Cost of DPRs for the projects under the Mission shall be reimbursed subject to norms set-up by National Mission Directorate.

4. Allocation of funds

- 4.1 The Mission would be implemented as a Centrally Sponsored Scheme (CSS) with the following classifications of funding:
 - a) Project Fund based on Normative Criteria-60%
 - b) Performance Fund based on Performance Matrix- 20%
 - c) Public Awareness & IEC Activities-15%
 - d) Capacity building & A&OE(States) 3%
 - e) Research, Capacity building & A&OE(MoUD) 2%



4.2 80% of the funds made available to the Mission shall form the Project Fund. These will be allocated to the States as per the criteria specified in para 4.3 below.

4.3 Criteria for allocation of funds:

4.3.1 The initial/first instalment of funds will be allocated giving 50% weightage to the ratio of urban population of each State/UT as per Census 2011 report and the 50% weightage will be given to ratio of number of statutory towns in each State/UT. Details are in **Annexure**I. Subsequent releases will be based on actual requirements and utilisation.

4.3.2 Census 2011 data will be used for making allocations to the States for the components under para 3.1.

4.4 Performance Grant

20% of the total allocation for each State, as in para 4 above, shall be kept with the Mission Directorate as Performance Grant. This will be released as per the criteria mentioned in para 7.

4.5 Allocation of the project fund

Of the total allocation for Project Fund arrived at after keeping apart the Performance Grant the distribution will be as under:

(a) Project funds to States : 80%

(b) North East States : 10%

(c) Flexi Funds : 10%

(Flexi Funds in terms of Department of Expenditure O.M. No F.No.55(5)/PF.II/2011 dated 06.01.2014.)

4.6 Public Awareness & IEC Activities:

- **4.6.1** 12% of the overall allocation for the State under this Mission will be earmarked for States and ULBs for undertaking massive public awareness on sanitation and its linkage towards public health, hygiene and environment through various mass media- radio, television, electronic and social media, documentaries, plays workshops etc. (print media is not an admissible item). States shall prepare an action plan and include in the project proposal as per the Mission Guidelines/advisories.
- **4.6.2** 3% of the overall programme allocation would be utilised by the Ministry for drawing a national media campaign and developing standard campaign tools for effective awareness and communication on sanitation. The fund will be operated by the media cell to be created under the Programme.
- **4.6.3** For the IEC component, communication material for behavioural changes shall be designed in consultation with the Ministry of Information & Broadcasting and Ministry of Health and it would be in sync with the material being used under Nirmal Bharat Abhiyan.

4.7 Capacity Building & Administrative & Office Expenses (A&OE) Fund for the States:

4.7.1 3% of the total allocation for the Mission will be earmarked for the purpose. States shall propose extensive Capacity Building activities to be implemented in a Mission mode manner which will enable the progressive achievement/implementation of infrastructure projects in a time bound manner. The Capacity Building activities will be brought out separately in consultation with the States.

- **4.7.2** The A&OE shall be allocated to all States/UTs on per capita urban population basis as per Census 2011 report. Under no circumstances, this fund shall be utilized for purchase of vehicles, construction and maintenance of buildings, creation of posts, payment of salary and purchase of furniture & fixtures.
- **4.7.3** All the support structures for implementing the Programme at State level & ULB level including Programme Management Unit (PMU), Programme Implementation Unit (PIU), and Independent Project Review & Monitoring Agency (IPRMA) etc. shall be funded under this head.
- **4.7.4** The States/ UTs would be required to submit a comprehensive annual action plan for approval by the SBM Directorate.
- 4.8 Research, Capacity Building & Administrative & Office Expenses (A&OE) Fund at the disposal of National Mission Directorate:

2% of the allocation will be utilized at the SBM Directorate level including for capacity building, convening national & regional workshops, various awards & best practices recognition, Programme research & studies, international cooperation for capacity building & technology development, A&OE and various eligible purposes in consultation with Integrated Finance Division of the Ministry.

5. Approval Procedure

- **5.1** City wise projects will be prepared emanating from City Sanitation Plan components of the Mission (except household toilets).
- **5.2** The projects will be identified by the Municipalities concerned in consultation with the State Mission Directorate and DPR's prepared.



Only new projects will be considered under the Mission and it will be ensured that there is no duplication.

- 5.3 Detailed technical & financial appraisal of the DPRs of projects will be carried out. The DPRs for projects should be aligned with Government of India's goals, SWM Rules, advisories & CPHEEO manuals including cost recovery mechanisms, O&M practices and Service Level Bench Marks. Toilets have to be built in tandem with the water supply arrangements in towns/ULBs and as per specifications in the advisories to be issued by the Mission Directorate. The O&M arrangements of the project shall necessarily be an integral part of the project in the DPR however the O&M cost shall not be part of VGF.
- 5.4 Specifications, technologies and tentative cost of the toilets are at **Annexure II**.
- **5.5** Projects will be sanctioned by the ULBs. In the entire project approval and procurement process, the ULBs have to ensure that all the provisions of State Financial Rules are followed in its entirety.
- **5.6** The entire approval procedure except for release of Central funds will end at the ULB Level.

6. Procedure for release of funds at GOI level:

- 6.1 The instalments of ACA will be released from the Project Fund (as per para 4.5) as under:
 - (i) On receipt of the Concept State Sanitation Strategy(as in the format at **Annexure III**) online, by the Mission Directorate and its acceptance, 1st instalment to the States will be released in the following manner:

- a) 50% of the Project fund divided among the states as per formula mentioned at 4.3.
- b) 75% of the Capacity Building Component, IEC, Public awareness and A&OE (as per para 4.6 & 4.7)
- (ii) Subsequent instalment will be released on the submission of utilisation certificate for the 75% of expenditure of the project fund released as first instalment. The quantum of subsequent instalment and claim will be based on expenditure.
- (iii) Release of Central contribution towards VGF of projects taken up on PPP mode shall be based on the sanction of such projects by the ULBs
- (iv) The subsequent instalment of Capacity Building Component, IEC, Public awareness and A&OE will be released on the submission of utilization certificate for 75% of expenditure of the first instalment under these categories.
- 6.2 NARC shall review at the end of II and III quarters the use of allocation by States and shall reallocate funds from non-performing to the performing States based on the potential to utilize funds in a particular year.
- 6.3 State Government shall evolve a suitable mechanism to release the funds along with state share to ULBs within 30 days of release of Central share by MoUD.
- 6.4 Interest at the rate specified by the Ministry of Finance from time to time shall be levied on the State for any delay in release



of funds to ULBs beyond 30 days. This will be implemented by appropriate deductions from state's next release of grant.

7. Release of Performance Grant

20% of the total allocation for each State, as in para 4.4 above, shall kept with the Mission Directorate as Performance Grant. This will be released as per the criteria mentioned below for rewarding the performing States. The release of performance grant shall be based on a Performance Matrix and Third Party (IRMA) evaluation mechanism on the following outcomes:

- Elimination of Open Defecation.
- Conversion of Insanitary Latrines into Pour Flush Toilets.
- Eradication of Manual Scavenging.
- Prevention of Pollution of Water Sources.
- Ensuring Cleanliness and Hygiene in Public Places.
- Awareness Creation.
- · Capacity Building.

The NARC shall take a final view regarding the release of this grant keeping in view the progress made and circumstances of each State.

8. Identification of and release of incentive to the beneficiary

- 8.1 The approach to be adopted for reaching the targeted population, for extending incentives, shall be based on established protocols and compliance of identification procedures. To this effect the State Mission Director shall ensure that:
 - (a) The ULBs shall carry out a house-to-house survey for authentication of the beneficiaries adopting their UID numbers.



- (b) Identification of the constructed Individual Household Toilets with location based technologies, with latitude and longitude and the photograph with the head of the family (with UID number). This may be communicated to the sanitation MIS to be developed/monitored by the local body and their website.
- 8.2 The Mission Dte. shall develop an online format and web portal for submission of applications for incentives for individual toilets. The households shall use the portal for applying for the incentive.
- 8.3 All financial incentives (government or private) to the beneficiaries shall be deposited directly in their bank accounts/accounts opened under the Pradhan Mantri Jan Dhan Yojna through Electronic Clearing Service or otherwise.

9. Mission Management Structure

9.1 National Level

9.1.1 A National Advisory & Review Committee (NARC), headed by the Secretary, MoUD and comprising representatives of Ministry of Finance, Ministry of Drinking Water Supply & Sanitation and other related Ministries, will be notified by MoUD for the SBM. The details in this regard will be finalised by the National Mission Directorate. This Committee will meet as per the requirements but will meet at least once in three months.

9.1.2 Functions of NARC inter-alia will be:

- a) Overall monitoring and supervision of the Programme.
- b) Advice the State/UT/implementing agency to explore avenues of innovative ways for resource mobilization private financing and land leveraging.
- c) Approve release of instalments of funds for all projects.



- d) Modifying Performance matrix and criteria (specified in para7) for release of Performance grants to the States. This will be done keeping in view the completion status of already sanctioned Projects and their quality aspects; implementation of IEC, capacity building & public awareness etc activities and any special circumstances attending the State. The NARC can also design other criteria for release of the instalment. Decision of the NARC shall be final.
 - e) Monitor outcomes and performance of projects sanctioned & completed under the Programme and Reforms.
 - f) Monitor all capacity building programs and release funds for the purpose.
 - g) Any other issue which may be referred to it by the Government.
- h) NARC may delegate, as it considers appropriate, some of the functions within prescribed limits to the Programme Director for ensuring speedy implementation of the Programme.
- 9.2 The Mission will be headed by a National Mission Director, who will be not below the rank of Joint Secretary to the Government of India. The National Mission Director will be the overall incharge of all activities related to SBM. The Programme Director will be supported Mission Directorate comprising a suitable team of officers. The National Programme Director will be the Member Secretary of NARC for all matters.
- 9.3 The Mission Directorate shall be supported by a dedicated PMU with 4 verticals (Programme Management, IEC & Media, IT and M&E) with 10-12 experts and support staff mainly on outsourced basis.

9.4 The National Programme Directorate would formulate a framework for support structure for State Mission Directorate and issue appropriate advisories to the States from time to time.

9.5 State level:

- 9.5.1 At the State level the Mission shall be completely managed by a High Powered Committee (HPC) constituted by the State Government under the Chairmanship of the State Chief Secretary and with members drawn from concerned Departments.
- 9.5.2 A State Mission Director, an officer of sufficient seniority working in the Urban Development Department of the State, will be nominated by the State Government to function as the Member-Secretary of the State HPC.
- 9.5.3 A Programme Management Unit (PMU) having subject matter experts and support staff shall assist the State Mission Directorate in its activities.
- 9.5.4 The functions of HPC would include:
 - (a) Preparation of the State Sanitation Strategy and City Sanitation Plan as envisaged under NUSP,2008 through the State Mission Directorate and get it approved and published on website.
 - (b) Finalisation of the financial outlays based on (i) above.
 - (d) The HPC(or wherever required the ULBs) shall empanel sets of consultants of repute and experience for
 - (i) Preparing DPRs; and
 - (ii) Conducting Independent Review & Monitoring during the execution of projects.

This empanelment exercise will be carried out as per the State Financial Rules. Adequate care shall be taken to avoid "Conflict of Interest".

- (e) The HPC will indicate the quantum of VGF for the Central Funding.
- (f) Plan fund flow in short, medium as well as long term.
- (g) Recommend proposals for release of instalment of funds for projects under the Mission.
- (h) Monitor outcome and O&M arrangements of projects sanctioned & completed under the Programme.
- (i) Review the progress of Capacity Building activities and training activities.
- (j) Look into complaints of violation of norms and conditions.
- (k)Bring about inter-departmental coordination as and when required.
- (I) Organise timely audit of the funds released and review the Action Taken Reports on various Audit reports of the new Programme and on similar other reports.
- (m) Any other matter relevant for the efficient implementation of the Programme or referred by the National Programme Directorate.
- (n) Review the legal issues, if any.
- **9.4.5** The State Programme Director will be responsible to create a suitable structure at the Municipality level for planning, designing, project preparation, appraisal and implementation of sanctioned projects under the Mission, keeping in view the advisories from the National Mission Directorate under intimation to the National

Programme Directorate with the financial support of A&OE funds for the State government.

10 District Level Review and Monitoring Committee (DLRMC):

DLMRC will be constituted with a view to fulfil the objective of ensuring satisfactory monitoring of projects under the chairmanship of local elected Member of Parliament. Detailed guidelines for the purpose will be issued separately.

11 Appraisal of projects

11.1 The State HPC shall:

- i. Constitute a state level technical committee for techo- economic appraisal of DPRs for projects recommended by the ULBs. The committee will have representatives from IITs and Govt. technical institutions. The State Mission Directorate will provide necessary support to the committee to enable it to carry out its functions.
- ii. Authorize institute of national repute for appraisal of DPRs for projects recommended by the ULBs.
- 11.2 This shall be done in conformity with the State Financial Rules. Depending upon the timelines and the quantum of work the appraisal could be entrusted by the ULBs to the Technical Committee or an institution.

12 Special Focus Groups

The State Government shall pursue the following:

(a)In respect of rural migrants to urban areas, the State governments must commit to provide temporary accommodation for all urban residents and monitoring and policing are improved to ensure that

no habitation of temporary nature is allowed without a linkage to a public toilet.

- (b)Provision of temporary toilets for construction labour at all sites in urban areas, buildings, parks roads where construction /maintenance work is taking place should be made mandatory.
- (c) Priority shall be accorded pro-actively to cover households with vulnerable sections such as pensioners, girl children, pregnant and lactating mothers and slums.

These shall be adequately reflected in the State Sanitation Plans.

13. The Mission Dte. Shall develop an SBM portal and also an IT driven MIS format. The MIS format shall give the status up to the Ward level, of the sanctioned projects.

14. Logo and Tag line

The Logo and tag line for the SBM is given in **Annexure IV**. This shall be displayed prominently on all projects under the Mission.

Annexure-I

States/UTs	Population	Population Share (in percentile)	No. of Statutory Towns	Town Share (in percentile)	*Fund Share trend for 50:50
A & N Islands	143488	0.04	0	0.00	0.02
Andhra Pradesh	28219075	7.66	125	3.28	5.47
Bihar	11758016	3.19	139	3.65	3.42
Chandigarh	1026459	0.28	0	0.00	0.14
Chhattisgarh	5937237	1.61	168	4.41	3.01
Delhi	16368899	4.44	3	0.08	2.26
Goa	906814	0.25	14	0.37	0.31
Gujarat	25745083	6.99	195	5.12	6.05
Haryana	8842103	2.40	80	2.10	2.25
Himachal Pradesh	688552	0.19	56	1.47	0.83
Jammu & Kashmir	3433242	0.93	86	2.26	1.59
Jharkhand	7933061	2.15	40	1.05	1.60
Karnataka	23625962	6.41	220	5.77	6.09
Kerala	15934926	4.33	59	1.55	2.94
Madhya Pradesh	20069405	5.45	364	9.55	7.50
Maharashtra	50818259	13.80	256	6.72	10.26
Odisha	7003656	1.90	107	2.81	2.35
Puducherry	852753	0.23	0	0.00	0.12
Punjab	10399146	2.82	143	3.75	3.29
Rajasthan	17048085	4.63	185	4.85	4.74
Tamil Nadu	34917440	9.48	721	18.91	14.20
Uttar Pradesh	44495063	12.08	648	17.00	14.54
Uttarakhand	3049338	0.83	74	1.94	1.38
West Bengal	29093002	7.90	129	3.38	5.64
Sub Total	368309064	100.00	3812	100.00	100.0
Assam	4398542	52.34	88	40.37	46.36
Arunachal Pradesh	317369	3.78	26	11.93	7 85
Manipur	834154	9.93	28	12.8	
Meghalaya	595450	7.09	10	4.5	

Created with



Mizoram	571771	6.80	23	10.55	8.68
Nagaland	570966	6.79	19	8.72	7.76
Tripura	961453	11.44	16	7.34	9.39
Sikkim	153578	1.83	8	3.67	2.75
Sub Total	8403283	100.00	218	100.00	100.0
Grand Total of Cities			4030		

^{*}Daman & Diu, Lakshadweep, Dadra & Nagar Haveli are not included in the list due to non availability

ANNEXURE -II

Technological Options For On-site Sanitation (OSS) Systems under Swachh Bharat Mission (SBM)

This note explains the technical options for On-Site Sanitation (OSS) that are recommended under the Swachh Bharat Mission (SBM).

Features of On-Site Sanitation (OSS) Systems:

When sewage is collected, treated and/or disposed off at, or near the point of generation, without the use of an underground sewerage system, the system is called "on-site sanitation" (OSS) system. OSSsystems are sanitation facilities provided for the use of individual households, community and the floating population. There are a number of situations when an underground sewerage system may not be feasible or desirable. For example, for smaller cities where construction of sewerage infrastructure may be expensive, or those cities that are in hilly areas or in undulating terrain where it may not be practical to construct a sewer network, or even in many cities that have grown organically and where not all households are connected to the existing sewerage network.

OSSsystems consist of two main structures, the toilet (superstructure, including the pan and water closet) and the treatment unit. OSS retains waste in the vicinity of the toilet either in a pit, tank or vault. The treatment ranges from a basic sanitary facility such as twin-pit latrines, to a simple type of treatment system by combining a septic tank and a soak pit, or a bio-digester toilet (aerobic and anaerobic).

OSS technology options recommended under SBM:

The following technological options for OSS are recommended under Swachh Bharat Mission (SBM) for construction of Individual Household Latrines (IHL), group / shared latrines, and, community and public toilets:

			Kind	of Latrines		
S. No.	OSS Option	IHL	Shared Latrines/ Group Toilets	Community Toilets	Public Toilets	Application
1.	Twin-pit latrines / Leach Pits					 In low- to medium-density areas, particularly peri-urban areas, where there is space to install pits and where the digested sludge can be applied to local fields and/or gardens as a fertilizer and soil conditioner Where water use is in the range 30–50 liters per capita per day depending upon the characteristics of the soil or groundwater level.
2.	Septic Tank System with soak pit					Septic tanks are widely used to provide partial treatment of wastewater from individual homes, household clusters or institutional buildings where there is no sewerage network.



			Kind of Latrines			
S. No.	OSS Option	IHL	Shared Latrines/ Group Toilets	Community Toilets	Public Toilets	Application
						For soak pits to function, soil conditions must be suitable for infiltration of effluent from septic tanks
3.	Bio-digester toilets (Anaerobic – developed by DRDO)					 Claims to provide 80% treatment of wastewater from IHL, household clusters or institutional buildings where there is no sewerage network. The effluent should be passed through a reed bed or soak pit before discharge. For soak pits to function, soil conditions must be suitable for infiltration of effluent from septic tanks
4.	Aerobic BioTank					 It claims to provide 100% treatment of wastewater from IHL, clusters of houses or institutional building where there is no sewerage networks. It claims that the effluent can be directly discharged since it is completely safe; Chlorination needs to be followed after treatment

OSS vs. underground sewerage: Wherever a sewerage system is **feasible within 30m** from the proposed individual household, community or public toilets, only the superstructure (i.e. toilets) may be constructed under SBM and connected to the existing sewerage system. No construction of treatment units such as twin pits, septic tank, bio-digester or bio- tank shall be allowed.

Technical features & specification for OSS Options under SBM

The details of technical features and specifications are given as under. The costs are simply estimates at this point of time and should be verified at the time of selection and installation of the technology.

I. Twin Pit Latrine

I. IWIN P	at Latrine
Description	It consists of superstructure (Toilet) and treatment units (two chambers). The two underground chambers (pits) are provided to hold fecal sludge. These are normally offset from the toilet and should be at least 1 meter apart. A single pipe leads from the toilet to a small diversion chamber, from which separate pipes lead to the two underground chambers. The pits should be lined with open-jointed brickwork. Each pit should be designed to hold at least 12 months accumulation of fecal sludge. Wastewater is discharged to one chamber until it is full of fecal sludge. Discharge is then switched to the second chamber. Just before the second chamber is full of fecal sludge, the contents of the first pit are dug out. During the time of storage, digestion should ensure that it is odorless and free of pathogens.
O&M Requirements	The pits must be used alternately and the diversion chamber must be accessible so that flow can be diverted between chambers. Wastewater should never be diverted back to the first chamber before digested sludge has been removed from it. Responsibility for O&M of the twin-pit latrine rests primarily with the householder, who needs to ensure that the pits are used in the correct sequence and are emptied at the appropriate time. However, ULB utility or private contractors are required for emptying and to ensure safe disposal of septage at a treatment plant.
Additional Infrastructure / treatment requirements	If digested material cannot be used in local fields and gardens, provision will have to be made for transportation to areas outside the city for reuse on agricultural land.
Limitations	 Households may not understand the system and as a result may not use the pits alternately, or may omit to rest the filled pit at least for one year so that the contents degrade and become harmless. Explanation of the operation and maintenance requirements is therefore essential at the time of installation. Water may percolate through the soil surrounding the pit and pollute groundwater, which is a potential problem if water is used for drinking.
Specifications	 (a) Size options for Toilet/ Super Structure (as shown in Fig.1): Any one of the sizes given below may be adopted depending upon the space availability and affordability of the individual. a. 750 mm x 900 mm x 1900mm; or b. 800 mm x 1000 mm x 1900 mm; c. 900 mm x 1050 mm x 1900 mm (b) Material – Brick work (as per Fig. 1) / FRP/ Pre-cast Cylindrical Unit

(c) Minimum Land Requirement - 40 Sq. ft60 Sq. ft. (depending upon the
location of superstructure and distance between two pits)

(d) Size of Pits is shown in Table -1 below

	5 users*		10 us	ers**	15 users***	
	Dia	Depth (A)	Dia	Depth (A)	Dia	Depth (A)
Pit size	900	1000	1100	1300	1300	1400

^{*-} only for IHL

The specification for pits given at Fig 2 may be referred to.

Cost (for 5 users)

Tentative cost varies from Rs. 15,000/- to Rs. 20,000/- depending upon the construction material.

DESIGN OF PITS UNDER DIFFERENT CONDITIONS					
Normal conditions	A typical pour flush latrine with circular pits for normal conditions is shown in Figure 2 . In rocky strata with a soil layer in between, the leach pits can be designed on the same principle as those for low subsoil water level and taking the long-term infiltrative capacity as 20 l/m²/d. However, in rocks with fissures, chalk formations, or old root channels, pollution can flow for very long distances; hence these conditions demand careful investigation and adoption of adequate pollution safeguards. Pits in black cotton soil should be designed taking infiltrative rate of 10 l/m²/d. A vertical fill (envelope) of 300 mm in width with sand, gravel or ballast of small sizes should be provided all round the pit outside the pit lining in rocky strata with fissures and in black cotton soil.				
In water- logged areas	The pit top should be raised by 300 mm above the likely level of water above ground level at the time of water logging. Earth should then be filled well compacted all-round the pits up to 1.0 m distance from the pit and up to its top. The raising of the pit will necessitate the raising of latrine floor also. A typical pour flush latrine in water-logged areas is shown in Figure 3 .				
In high subsoil water level	Where the subsoil water level rises to less than 300 mm below ground level, the top of the pits should be raised by 300 mm above the likely subsoil water level and earth should be filled all round the pits and latrine floor raised as stated above. A typical pour flush latrine with leach pits in high subsoil water level is shown in Figure 4.				
Where space is a constraint	Where circular pits of standard sizes cannot be constructed due to space constraints, deeper pit with small diameter (not less than 750 mm), or combined oval, square or rectangular pits divided into two equal compartments by a partition wall may be provided. In case of combined pits and the partition wall should not have holes. The partition wall should go 225 mm deeper than the pit lining and plastered on both sides with cement mortar. A typical pour flush latrine with combined pits is shown in Figure 5.				

^{**-} Group household toilets

II. Septic Tank

II. Seput Tai							
Description	A septic tank is a buried chamber that collects, stores and treats the wastewater under anaerobic conditions. Effluent from septic tanks should be discharged into a soak pit. A well-managed septic tank will remove about 50 to 60 % of the biological load in the wastewater						
Mode of operation	Solids settle in the tank and digest anaerobically. This reduces sludge volume and enables wastewater to infiltrate into the ground without clogging the leaching system. Sludge settles in the tank and digests anaerobically over time, releasing methane and other gases.						
O&M Requirements	Septage must be removed from septic tanks at least once every 2 or 3 years and transported off-site for treatment prior to disposal. Municipal utility or private contractors are required for desludging of septic tanks and to ensure safe disposal of septage at a treatment plant. However the responsibility for O&M of the septic tank itself lies with the owner of the property						
Limitations	 Cost and space requirements for the soak pit. Though septic tanks are designed for receiving black water, they often receive both black and grey water. As a result, the retention time in the septic tank is insufficient and the soak pit becomes hydraulically overloaded. This means that the septic tanks need to be de-sludged regularly. 						
Specifications	that the septic tanks need to be de-sludged regularly (a) Size options for Toilet/ Super Structure (as shown in Fig.1): Any one of the sizes given below may be adopted depending upon the space availability and affordability of the individual. a. 750 mm x 900 mm x 1900mm; or b. 800 mm x 1000 mm x 1900 mm; c. 900 mm x 1050 mm x 1900 mm (a) Material – Brick work (as per Fig. 1) / FRP / Pre-cast Cylindrical Unit (b) Minimum Land requirement - 40 Sq. ft. to 50 Sq. ft. (depending upon the location of superstructure) (c) Soak-pit size - The seepage pit may be of any suitable shape with the least cross-sectional dimension of 0.90 m and not less than 1 m in depth below the invert level of the inlet pipe. The construction shall be of perforated brickwork (d) Recommended sizes of septic tanks for households (up to 20 users – group / shared toilets) is given in Table 2 below: No. of users Length (m) Breadth (m) Liquid depth (m) (Cleaning interval of) 2 years 3 years 5* 1.5 0.75 1.0 1.05 1						
	*- only for IHL **Shared/Group household toilets Note 1: The capacities are recommended on the assumption that discharge from only WC will be treated in the septic tank						

	Note 2: A provision of 300 mm should be made for free broad. Note 3: The sizes of septic tank are based on certain assumption on peak discharges, as estimated in IS: 2470 (part 1) and while choosing the size of septic tank exact calculations shall be made.
Cost (for 5 users)	 Tentative cost varies from Rs. 25,000/- to Rs. 30,000/- depending upon the construction material (toilet and septic tank). Pre fabricated septic tanks are available at lower cost in the market, which also may be explored to speed up the implementation.

III Bio-digester Toilet (Developed by DRDO)

Description	A bio-digester toiletis an anaerobic multi-compartment tank with inoculum (anaerobic bacteria) which digests organic material biologically. The details of bio-digester toiletsare shown in Figure 7. This system converts faecal waste into usable water and gases in an eco-friendly manner. It can be connected to the toilet or a series of toilets. The toilet can be a superstructure fixed on the bio-digester tank or a separate unit. Bio-digester tank has an inlet, an outlet and a gas pipe. The tank has two components, namely, anaerobic microbial inoculum (seed bacteria) and specially designed fermentation tank. The tank can be made out of stainless steel, mild steel, FRP or concrete or brick and mortar. The effluent from bio-digester tank is needed to be further disposed into a soak pit or a reed bed arrangement for its treatment to acceptable levels for reuse.
Advantages	 It is claimed that there is no sludge formation, consequently there is no need for de-sludging and treatment and hence it is more economical in the long-term as it conserves water and has minimum O&M Night soil degradation occurs through microbial reaction which converts it into bio gas and odorless water. Technology is environmental friendly, maintenance free and efficient without depending on conventional energy sources. Permits use of toilet cleansing agents. Suitable for mobile and stationary platforms. Lifelong usage bio-digester tank does not need recharging, re-shifting or maintenance. Costs lesser than the conventional toilets. Easy to transport and install. One-third to one-fourth capacity of septic tank Space requirement is less.
Limitation	If the digester is not in use for more than 4-5 months continuously, a small portion of inoculum to be fed for reactivation of Bacteria.
Specifications	Toilet Superstructure (a) Size options for Toilet/ Super Structure (as shown in Fig.1): Any one of the sizes given below may be adopted depending upon the space availability and affordability of the individual.

- a. 750 mm x 900 mm x 1900mm; or
- b. 800 mm x 1000 mm x 1900 mm;
- c. 900 mm x 1050 mm x 1900 mm
- (b) Material Brick work (as per Fig. 1) / FRP/ Pre cast Cylindricalor Square

Bio tank

- (a) Land requirement
 - a. 20-25 sq. ft.(superstructure above Bio Tank ,reedbedor soak pit)
 - b. 9-10 sqft (superstructure above Bio Tank)
- (b) Tank internal dimensions .715 mm x1000 mm x 1000 mm
- (c) Diagonal partition wall of 2.5-3mm thickness (adequately stiffened by ribs)
- (d) Tank is buried 600mm deep and anchored by 300mm long stainless steel (SS316) anchor bolts at corners(Not required)
- (e) FRP tanks of average3mm(2.5-6mm depending on the volume) thickness
- (f) Provision of water sealed outlet from the tank
- (g) For 5-6 users:
 - a. Total capacity: 700 litres (1000 mmX700 mm and 1000 mm depth). Where space is a constraint the depth of the tank can be increased to 1.5 m
 - b. Volume of anaerobic Compartment (30% of capacity): 210 litres
 - c. Tank may be constructed with masonry also.

Table 3 - Volume of bio-digester tank for various user groups:

No. of users	Size of bio-digester / bio-toilet	Remarks		
4-7 (Single family)	0.7m ³ (FRP / RCC material/	Individual		
4-7 (Single laining)	Brick and Mortar/ precast)	individual		
8-15 (two families)	1 m ³ (FRP / RCC material/	Group / shared		
6-15 (two families)	Brick and Mortar/ precast)	Group / Shared		
30-50	3 m ³ (FRP / RCC material/			
	Brick and Mortar/ precast)			
100-120	6.0 m ³ (FRP / RCC material/			
	Brick and Mortar/ precast*)	Community		
200-220	10.0 m ³ (RCC material/ Pre	Community		
	cast/Brick and Mortar/)			
F00 600	30.0 m ³ (RCC material/			
500-600	Precast/Brick and Mortar)			
* It is not recommended to use CDD tank for volume of more than 5.6.0 m ³ as				

^{*} It is not recommended to use FRP tank for volume of more than 5-6.0 m³ as logistics will be difficult and transportation cost is high.

- Toilet cost (super Structure)- between Rs. 15,000 and Rs. 20,000depending on material of construction;
- Bio-digester tank Cost as per Table 4 below:

Cost Estimates

Bio-digester tank ->	Material of construction			
No. of users / Capacity	Masonry	Precast Cylindrical Unit	Fiber reinforced plastic	
5 to 7 users (700 Litre)	17,100	13,000	22,000	
10 to 12 users (1000 Litre)**	19,000	15,000	24,000	

**Group / Shared toilets

Notes on Bio-Digester based Toilets

- 1. Cost of construction will depend on the schedule rates of each state.
- 2. The Claims made by Biodigester providers that "No sludge shall be produced" consequent to wastewater treatment, by addition of certain patented inoculums and processes in the bio tank ". It has been stated that use of phenyl and other chemical toilet cleansing agents will not unduly affect treatment efficiency, have not been independently verified by CPHEEO/MoUD.

As such, while drafting contracts, the firms/ ToT holders engaged to construct toilets using this technology should be held to be financially and legally responsible for tenability of their claims.

IV Aerobic Bio Tank/ Bio Toilets (Patented by a private operator and approved by Department of Science and Technology)[®]

This technology differs from that of the bio-digester toilets developed by DRDO since the process adopted is aerobic- which involves a different multi-strain of bacteria which breaks down the waste matter through oxidization. Bio-toilets consist of a purpose built multi-chambered bio-tank in which the waste is stored as shown in Figure 8. The movement of the waste is slowed down as the waste flows from one chamber to another by a special process in the Bio-tank such that the multi-strain bio-media present in the tank can digest the waste and convert it **Description** fully into non-toxic, neutral water. This water then passes through the last chamber for disinfection. Here water is treated with Chlorine where the majority of the germs are killed. The resultant water is free from all sorts of E-coli and fecal coliforms. The bricks and mortar Bio-tank is described in the last diagram of Figure 8.The superstructure is made of bricks and mortar. These are available in both flush and non-flush models. Aerobic bacteria are very efficient in breaking down organic waste and the waste is decomposed into water by the bacteria within 24 hours. The end products of aerobic degradation are carbon dioxide (CO₂) and water (H₂O). The aerobic pathway also releases a substantial amount of energy. **Advantages** The Bio-toilet is available in both, portable as well as fixed models. The advantage of the portable model is that it can be shifted from one location to another as and when required, and the module can be assembled and disassembled easily. The Bio-toilet eliminates the need for any periodic sludge removal. The bacteria functions best in temperatures between 4 and 55 degrees centigrade Bio-toilets need proper bacteria inoculation periodically depending on the usage at particular sites. An in-depth understanding of the operation Limitations and use of toilets in a given area must be undertaken BEFORE choosing bio-toilets as a solution. Attention must be given to O&M, especially in dense urban settlements where chances of blockage of bio-toilets increase, making it dysfunctional

	 over a period of time if the inoculation is not done in time. Phenyl/ Harpic or any strong detergent/acid and bleaching powder should not be used to clean the pan. Only herbal / ayurvedic cleaning agents should be used. Chlorine dose is necessary for disinfection. 		
O&M	Responsibility of cleaning the toilet / superstructure is with the owner of the household in the case of IHLs / shared latrines and with the ULB in the case of community / public toilets.		
Specifications	 (e) Size options for Toilet/ Super Structure (as shown in Fig.1): Any one of the sizes given below may be adopted depending upon the space availability and affordability of the individual. a. 750 mm x 900 mm x 1900mm; or b. 800 mm x 1000 mm x 1900 mm; c. 900 mm x 1050 mm x 1900 mm (a) Material - Bricks and Mortar walls of Bio Digester tank and Superstructure, PCC tank floor, RCC toilet floor, PVC Door and Frame, RCC/PVC/GI sheet Toilet Roof. (b) The Bio-toilet system consists of: Bio digester Tank(Bricks & Mortar/FRP/Steel), Superstructure(Bricks & Mortar/FRP) Indian Pan/WC Size: 4 feet x 4 feet tank base, 4 feet tank height, 6 feet superstructure height. Maximum usage recommended: 30 defecations/ day/ bio-toilet (no limit on urination) (c) Land requirement - 16 Sq. ft. 		
Cost Estimates	The tentative cost of bio-toilet including super structure is approximately Rs.20,000/–depending upon material of construction. The bio-toilets should be supplied by the manufacturers, and the O&M for at least 5 years (including the feeding of inoculum in the periodicity needed) along with IEC (to train users for O&M) by the manufacturer / supplier also should be built into the undertaking.		

Note-

The manufacturers of **Aerobic Bio-tank/ Bio-Toilet**haveclaimed thataerobic conditions shall be created in the bio-tank/ bio toilet solely through natural aeration and thatno sludge production would take place. These claims have not been independently verified by the CPHEEO/MoUD. As such, while drafting contracts, the firms/ ToT holders engaged to construct toilets using this technology should be held to be financially and legally responsible for tenability of their claims.

They have also stated that inoculum shall have to be fed at least once in a quarter (3 months) for proper functioning of the treatment unit. It is also suggested to use herbal/ Ayurvedic cleaning agents as chemical agents such as phenyl may harm the inoculums. How and by whom shall the inoculums be administered and what are the consequent O&M charges due to these requirement is a function of remoteness of the toilet from major urban areas. The same may also be accounted for in the cost of toilet.



Norms and Specifications for Community and Public Toilets

A *community toilet block* is a shared facility provided for a group of residents or an entire settlement. Community toilet blocks are used primarily in lowincome informal settlements where space and/or land are constraints. Pour flush option is generally used in this kind of OSS systems. It is also advisable to provide facilities like washing, bathing, and a small incinerator in this block **Description** for the use of the community Public toilets are provided for the floating population / general public in places such as markets, train stations or other public areas, where there is a considerable number of people passing by. Recommended sizes of septic tanks for community/ public toilets (up to 300 users) is given below in Table 5. Liquid depth (cleaning interval of) No. of users Length (m) Breadth (m) 2 years 3 years 1.24 50 5.0 2.00 1.0 1.24 100 7.5 2.65 1.0 Septic tanks 10.0 150 3.00 1.0 1.24 for public / 200 12.0 3.30 1.0 1.24 community 1.0 300 15.0 4.00 1.24 toilets Source: Manual on Sewerage and Sewage Treatment Systems, 2013 Part A Engineering Note 1: A provision of 300 mm should be made for free board. Note 2: The sizes of septic tanks are based on certain assumptions on peak discharges, as estimated in IS: 2470 (Part 1) and while choosing the size of septic tank exact calculations shall be made. Note 3: For population over 100, the tank may be divided into independent parallel chambers of maintenance and cleaning **Community** One seat for 35 men: **Toilet - Norms** One seat for 25 women for toilet seats Norms for toilet sets for public toilets are given in **Table 6** below: Sanitary S. For Male For Female (*) Unit No. One per 100 persons up to Two for 100 persons up to 400 persons; For over 400 200 persons; over 200 Water i. persons, add at the rate of persons, add at the rate of Closet one per 250 persons or part one per 100 persons or Public Toilets thereof part thereof Norms for Ablution One in each W. C. ii. One in each W.C. toilet seats Taps One for 50 persons or part iii. Urinals Nil thereof

nitro por professional download the free trial online at nitropdf.com/professional

One per W. C. provided

Wash

basins

ίV.

Engineering

One per W. C. and urinal

provided

Source: Manual on Sewerage and Sewage Treatment Systems, 2013 Part A

	Nata					
	Note: i) It may be assumed that two-thirds of the number are males and one- third					
	females					
	ii) One water tap with drainage arra	•	•			
	persons or part thereof in the vicinity of water closet and urinals.					
	* At least 50% of female WCs may be Indian pan and 50% EWC iii) Separate seat may also be provided for trans-genders					
	iv) Special arrangements may be made for physically challenged.					
Treatment units	 Bio Digester with reed bed systems/ soak pits Aerobic Bio Tank Septic Tank with Soak Pits 					
	Tentative basic cost for community toilets is Rs. 65,000/- per seat and public toilets isRs. 75,000/- per seat. However, the cost per seat would vary depending upon the construction material, quality of construction, type of treatment technology adopted and O&M for specified period etc. However the cost of toilet in bio-digester given by NBCC are as under.					
	Superstructure 5 Cubicle for 200 users					
	Pre Painted galvanized Sheets	Masonry	Cement Board			
	Rs. 1,63,000.00/-	Rs.95,000.00/-	Rs. 80,000.00/-			
Cost	Superstructure 10 Cubicle for 400 users					
	Pre Painted galvanized Sheets	Masonry	Cement Board			
	Rs.3,26,000.00/-	Rs. 1,80,000.00/-	Rs. 1,60,000.00/-			
	Bio Digester Tank 10 KLD for every 200 users					
	Masonry					
	Rs. 1,74,000.00/- per 200 user					
Additional Infrastructure	It must be ensured that adequate water supply arrangement shall be made for proper functioning and upkeep of toilets. Wherever possible, ULBs should ensure that public and community toilets are outfitted with solar panels for the generation of electricity to ensure uninterrupted power supply and bring down O&M costs.					
Implementation Mode	All toilets shall be constructed through PPP mode with inbuilt provision of O&M for at least a period of 5 years.					

For additional details, the guidelines developed by NBCC can be downloaded. (www.nbccindia.gov.in)



ANNEXURE 1: FIGURES

Figure 1: Detailed layout of toilet

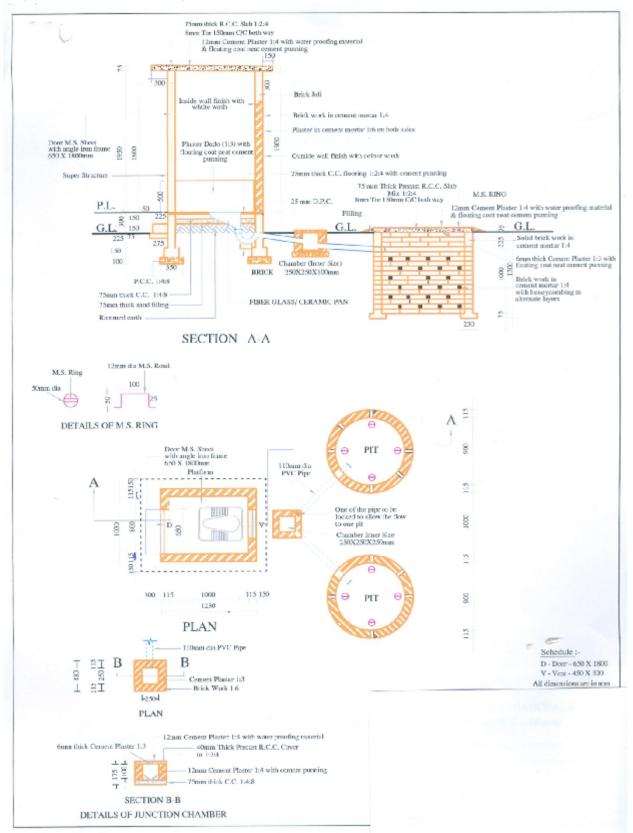
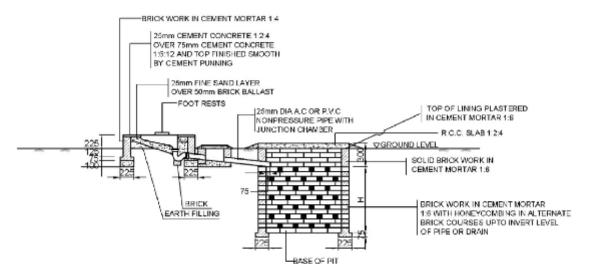
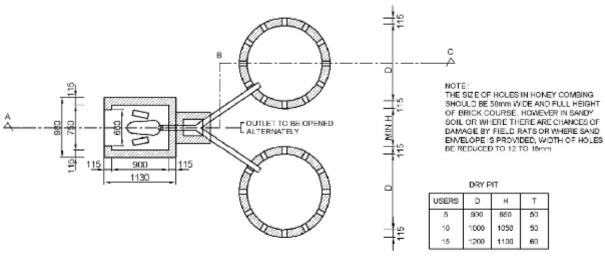


Figure 2: Pour-flush latrine with circular pits

(Source: Manual on Sewerage and Sewage Treatment Systems, 2013, Part A: Engineering)



SECTION ABC



PLAN

Figure 3: Pour-flush latrine in water-logged areas

(Source: Manual on Sewerage and Sewage Treatment Systems, 2013, Part A: Engineering)

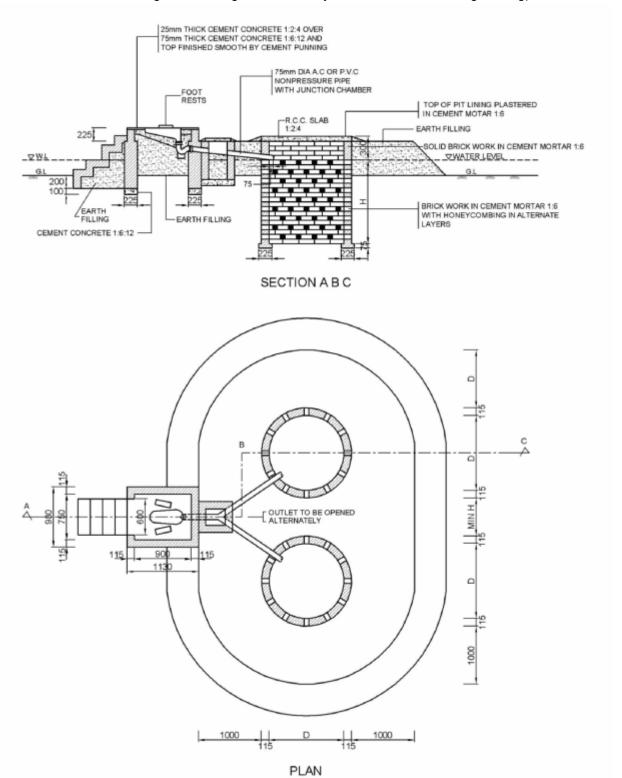
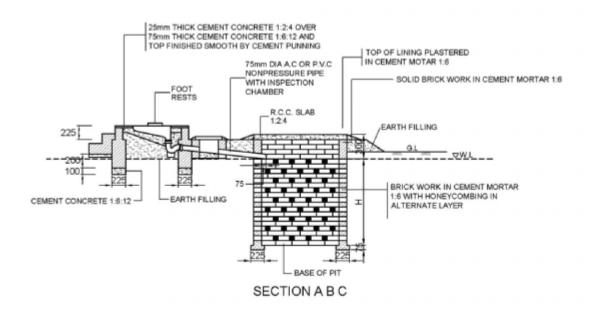


Figure 4: Leach pits in high subsoil water level

(Source: Manual on Sewerage and Sewage Treatment Systems, 2013, Part A: Engineering)



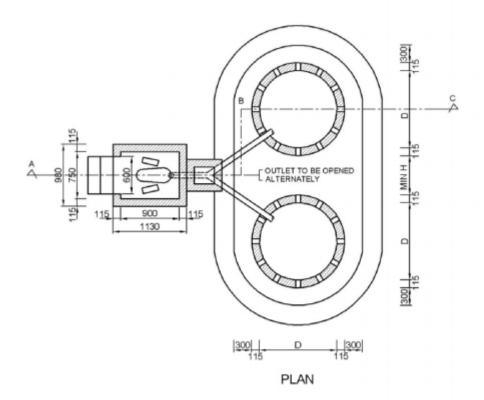


Figure 5: Pour-flush latrine with combined pits

(Source: Manual on Sewerage and Sewage Treatment Systems, 2013, Part A: Engineering)

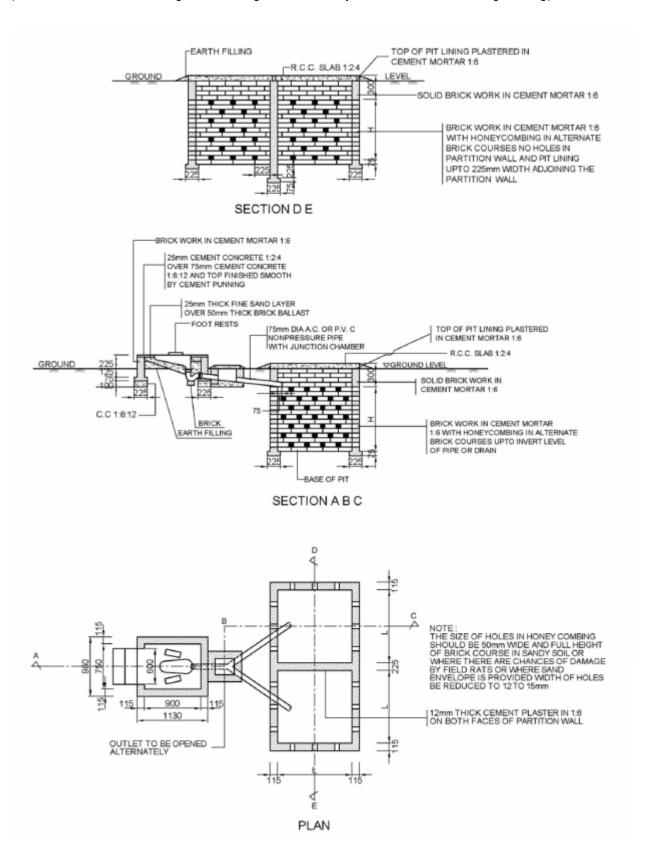
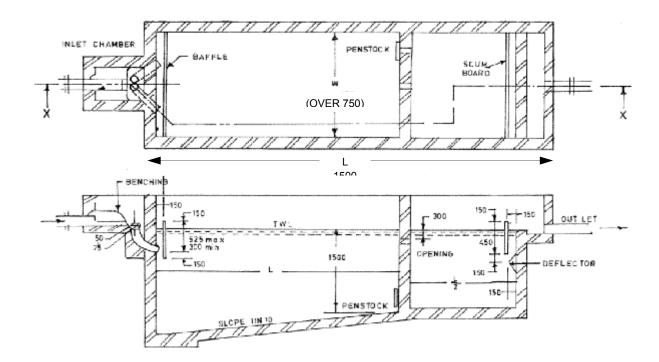


Figure 6: Typical sketch of Two-compartment Septic Tank for 5

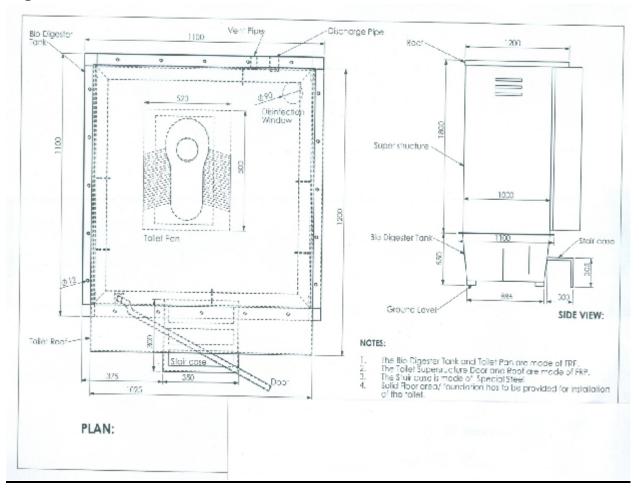
USE'S (Source: Manual on Sewerage and Sewage Treatment Systems, 2013, Part A: Engineering) (Dimensions in mm)

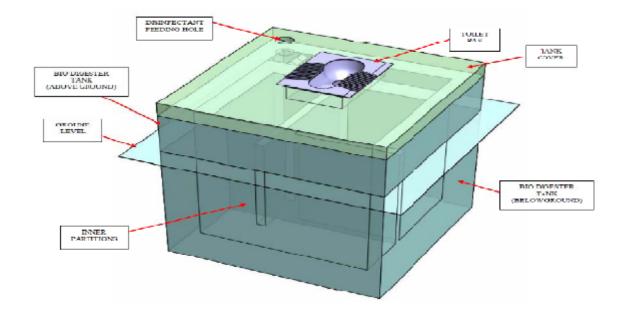


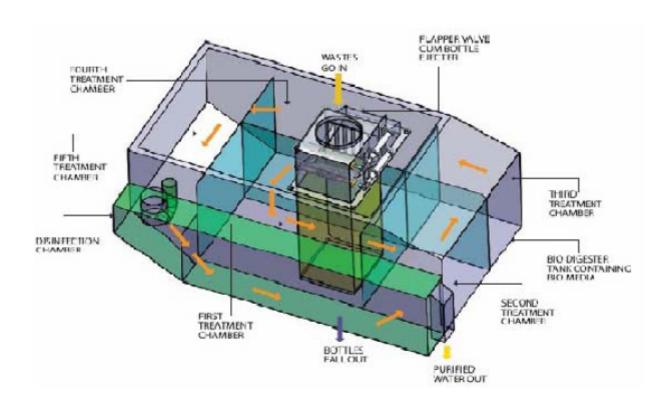
Water Storage Tank SINTEX Bio Digester Tank Rend Brd HOW BIO DIGESTERS WORKS

Figure 7: Details of bio-digester with reed bed(Source: DRDO)

Figure 8: Details of Bio-Toilet(Source: Private Agency)







Draft-v2 21.10.2014

Format for Concept note on Urban Sanitation Situation in the State of

PART A: Parameters determining the existing urban sanitation situation

1	State Profile	and samualion situation
1.1	Name of the state	
1.2	Total Urban Population	
1.3	Number of Statutory towns ¹	
1.4	Number of Census towns ²	
1.5	Population of statutory towns (as per Census 2011)	
1.6	Population of census towns (as per Census 2011)	

2	Status of Sanitation Situation as per Census 2011	Total (State)	Provide	Provide break-up with details							
	[FOR STATUTORY TOWNS ONLY]	Total (State)	Class I	Class II	Class III	Class IV	Class V	GI			
2.1	Total number of urban households	I			Ciass III	Classiv	Class V	Class V			
2.2	Number of urban households having latrine facilities within premises (Sum 2.2.1-2.2.5)				-						
2.2.1	Number of urban households (connected with sewerage system)										
2.2.2	Number of urban households dependent upon septic tanks (flush / pour flush to septic tanks)					1					
2.2.3	Number of urban households dependent on other systems (flush / pour flush to other systems)										
2.2.4	Number of urban households having pit latrines [Sum 2.2.4(a)-2.2.4(b)]										
2.2.4 (a)	Number of urban households with Pit with slab – ventilated improved pit										
2.2.4 (b)	Number of urban households with Pit without slab (open pit)										
2.2.5	Number of urban households having insanitary latrines [Sum 2.2.5(a)-2.2.5(c)]										
2.2.5(a)	Number of urban households with night soil disposed into open drain										
2.2.5(b)	Number of urban households with service latrine night soil removed by human										
2.2.5(c)	Number of urban households with service latrine – night soil serviced by animal										
2.3	Number of urban households dependent upon public toilets (not in premises – public latrine)				1						
2.4	Number of urban households resorting to open defecation (not in premises – open)										
3	Status of Waste water generation and Treatment facility within the state [FOR STATUTORY TOWNS ONLY]	Total (State)	Class I	Class II	Class III	Class IV	Class V	Class VI			
3.1	Number of statutory towns with STPs										
3.2	Total Waste Water Treated in statutory towns (in MLD)							Photo Control of the			
3.3	Total Waste water generated in statutory towns (in MLD)										
3.4	Number of statutory towns with Septage Treatment										

¹ Statutory towns are all administrative units defined by statute as urban such as Municipal Corporation, Municipality, Cantonment Board, Notified Town Area ²

² Census towns are administrative units identified by the Census 2011 as having urban characteristics based on certain criteria. These towns have been identified by the Census with the acronym "CT" in the census lists.

	Facility			T	T	T		T
4	Solid waste management [FOR STATUTORY TOWNS ONLY]	Total (State)	Class I	Class II	Class III	Class IV	Class V	Class V
4.1	Total Solid waste generated (in MT)							
4.2	Total Waste collected (in MT)							
4.3	Total Waste Transported to Treatment Facility (in MT)							
4.4	No of cities with SWM Disposal Facility		X					
5*	Access to Drinking Water as per Census 2011 [FOR STATUTORY TOWNS ONLY]	Total (State)	Class I	Class II	Class III	Class IV	Class V	Class V
5.1	Number of urban households with access to Drinking water (tap water from treated source)							
5.2	Number of urban households with access to Drinking water (tap water from untreated source)							->
5.3	Total Water Supplied	Apple case and	i a longer					
6*	Status of Storm water drainage as per Census 2011 [FOR STATUTORY TOWNS ONLY]	Total (State)	Class I	Class II	Class III	Class IV	Class V	Class VI
6.1	Number of urban households (closed drainage)							
6.2	Number of urban households (open drainage)	Land Indiana						
6.3	Number of urban households (no drainage)							

*Not mandatory

PART B: Institutional Mechanism for Swachh Bharat Mission (SBM) - Urban

1		Provide Details		
Α	Name of the Nodal Agency	[Provide name of Nodal Agency; else if not designated, provide details of process by which nodal agency will be appointed]		
В	Name and Designation of Nodal Officer	[Provide name of Nodal Officer; else if not designated, provide details of process by which nodal officer will be appointed]	y Staff Jakus Piland Sys (an	And each transcript
	Institutional Mechanism	plansible the ensents by which the Co plan will be plut in widol. The year	Start date (Month / Year)	End date (Month / Year)
С	Constitution of State Level Sanitation Committee (SLSC) as per the NUSP 2008	[Provide details of SLSC; else if not constituted, provide details of process by which SLSC will be constituted; timeline should be max. within 1 month of submission of concept note]		
D	Setting up of PMU at the state-level under SBM	[Provide details of PMU set-up; else if not set-up, provide details of process by which PMU will be put in place; timeline should be max. within 3 months of submission of concept note]		
2	Monitoring Mechanism	Provide Details	Start date (Month / Year)	End date (Month / Year)
A	Constitution of the State-level High Powered Committee (S-HPC)	[Provide details of S-HPC; else if not constituted, provide details of process by which S-HPC will be constituted; timeline should be max. within 1 month of submission of concept note]		

В	Constitution of District-level Review and Monitoring Committee (DRMC) under SBM	[Provide details of DRMC; else if not constituted, provide details of process by which DRMC will be constituted; timeline should be max. within 1 month of submission of concept note]	Aurge Minestern (STL-7) Parget Great Aurosi Januar Boull 2019	
3	Participatory Mechanism	Provide Details	Start date (Month / Year)	End date (Month / Year)
A	Plan for engagement of the public sector (RWAs, Area Sabha, NGOs, CBOs, SHGs, etc.)	[State governments should have a plan of action to engage citizens in the achievement of SBM (Urban). This plan should be ready max. within 2 months of submission the concept note]		TOTAL
В	Plan for engagement of the private sector	[State governments should have a plan of action to engage the private sector and raise financial resources for the achievement of SBM (Urban), especially for community and public toilets, and solid waste management. This plan should be ready max. within 2 months of submission the concept note]		2019 50000000 6005.00 1,205.00
4	Capacity Building	Provide Details	Start date (Month / Year)	End date (Month / Year)
Α	Capacity Building plan for Political Representatives, ULB officials and Community	[Provide details of the CB plan under SBM (Urban); if not developed, describe the process by which the CB plan will be put in place. This plan should be ready max. within 3 months of submission the concept note]	11087 Spore No. 2 Act	(AS-10-E-SC-2)
5	Public Awareness & IEC	Provide Details	Start date (Month / Year)	End date (Month / Year)
Α	Action plan for public awareness on sanitation under SBM (Urban) (including media such as print, electronic, documentaries, plays, etc.)	[Provide details of the CB plan under SBM (Urban); if not developed, describe the process by which the CB plan will be put in place. This plan should be ready max. within 3 months of submission the concept note]		

PART C: Component-wise action plan for Swachh Bharat Mission (SBM) - Urban

1	Targets	Baseline 2014	Target 2015	Target 2016	Target 2017	Target 2018	Target 2019	Cumulative Target (2014-19)
A	Construction of new individual household latrines (IHL)	[80% of Part A, 2.4]						[100% of 2014 baseline]
B	Conversion of pit latrines into sanitary	[Part A, 2.2.4]						[60% of 2014 baseline]
С	Conversion of insanitary latrines into sanitary latrines	[Part A, 2.2.5]						[100% of 2014 baseline]
D	Construction of Community toilets [NORM: 1 seat / 25 women and 1 seat / 35 men]	[20% of Part A, 2.4]						[100% of 2014 baseline]
Е	Construction of Public Toilets [NORM: 1 seat / 50 women and 1 seat / 100 men up to specified numbers*]	[Part A, 1.2]						[5% of 2014 baseline]
F	Solid waste Management	[No. of cities proposed to be covered]			X			[100% of 2014 baseline]
G	Capacity Building	[Part A, 1.3]						[100% of cities]
Н	Public Awareness & IEC	[Part A, 1.3]						[100% of cities]

^{*}Please also refer Manual on Sewerage & Sewerage Systems, Part A for more details (page No. 8-16)

(Rs. In Crore)

2	Funding [As per the funding pattern in	2014-2019 (TOTAL)		2014-1	15	2015-1	16	2016-1	17	,		2018-1	3-19	
	the SBM Urban Guidelines]	Total	Central Share	Total	Central Share	Total	Central Share	Total	Central Share	Total	Central Share	Total	Central Share	
A	Construction of new individual household latrines (IHL)													
В	Conversion of pit latrines into sanitary latrines													
С	Conversion of insanitary latrines into sanitary latrines													
D	Construction of Community toilets [NORM: 1 seat / 25 women and 1 seat / 35 men]													
Е	Construction of Public Toilets [NORM: 1 seat / 50 women and 1 seat / 100 men up to specified numbers*]													
F	Solid waste Management													
G	Capacity Building & A&OE													
Н	Public Awareness & IEC													

_													
	Total									Hell			

PART D: Timeline for Preparation of State Sanitation Strategy

1	Timeline for Preparation of State Sanitation Strategy (Maximum within six months of submission of Concept Note)	Attach the concept note as a Annexure
944	The concept note should be aligned to the Annexure 1 NUSP 2008. The main points to be included in the note are as follows: Why a state sanitation strategy required? Environmental and Health outcomes Trend in urbanization and population growth Status of urban sanitation infrastructure including: coverage of piped sewer, septic tanks, open defection, access to toilets (households, public / community), waste water generated and treated, status of municipal solid waste management, Access to sanitation facilities in urban slums Role of state agency in service delivery, regulation and monitoring of infrastructural services Analysis of manpower / staff available with the ULBs for sanitation services. Capacity building and training required for the staff Planning for urban sanitation infrastructure Action points for improving and increasing the access of sanitation infrastructure.	

Timeline for Preparation of SSS (Indicative Only)

2	State Sanitation Strategy (Implementation)	Dec-14	Jan-15	Feb-15	Mar-15	Apr-15	May-15	Jun-15	Jul-15	Aug-15	Sep-15	Oct-15
1	Submission of concept note on Sanitation	1					,					
2	Conducting SLSC meeting - Discussion on SSS		1									
3	Preparation of Sector Assessment Report (SAR)			1								
4	SLSC consultation for Finalisation of SAR				1							
5	Infrastructure gap identification as per SAR					1	1					
6	ULB Consultation / Stakeholder Consultation/ Workshop							1				
7	Draft SSS (As per Annexure 1 of NUSP guideline)							1				
8	Process of Endorsement by SLSC and Nodal Agency								1			



एक केट्म स्वन्ह्ता की ओर